Immerse Yourself in the Timeless Elegance of Irish Crochet Lace: A Comprehensive Guide to Crafting an Exquisite Beach Dress

Prepare to be captivated by the alluring world of Irish crochet lace, where delicate threads intertwine to create breathtaking patterns that adorn beach dresses with an ethereal beauty. This comprehensive guide will guide you through the intricate steps of crafting your own stunning Irish crochet lace beach dress, empowering you to showcase the timeless elegance of this ancient art form.



Irish crochet lace pattern Beach dress (Modern Irish Crochet Lace Pattern) by Olga Starostina

★★★★ 4.4 out of 5
Language : English
File size : 299946 KB
Screen Reader : Supported
Print length : 153 pages



Unveiling the History and Heritage of Irish Crochet Lace

Irish crochet lace, also known as "filet crochet" or "Irish lace," has a rich and storied history dating back to the 19th century. Originating in Ireland, this exquisite lacework became renowned for its intricate designs and intricate patterns, often inspired by nature and folklore. Irish crochet lace was a highly sought-after craft, with pieces being exported worldwide and adorning the garments of royalty and the elite.

Today, Irish crochet lace continues to captivate artisans and fashion enthusiasts alike. Its delicate beauty and timeless appeal make it a cherished art form, celebrated in both traditional and modern designs.

Embarking on Your Irish Crochet Lace Beach Dress Journey

Crafting your own Irish crochet lace beach dress is a rewarding and fulfilling endeavor. Before embarking on this journey, gather the necessary materials and tools:

- 1. Fine crochet thread (size 10 or 12 recommended)
- 2. Crochet hook (size recommended for the yarn weight)
- 3. Scissors
- 4. Measuring tape
- 5. Blocking wires or pins
- 6. Blocking board or mat

Once you have assembled your materials, it's time to select a pattern.

Numerous Irish crochet lace patterns are available online and in books, ranging from simple to intricate. Choose a pattern that aligns with your skill level and desired design.

Mastering the Intricate Techniques of Irish Crochet Lace

Irish crochet lace is renowned for its intricate patterns and delicate motifs. To achieve these stunning effects, several fundamental techniques are employed:

Chain stitch (ch): The foundation stitch used to create the lace fabric.

- Double crochet (dc): A basic crochet stitch that forms the solid portions of the lace.
- Picot stitch: A small loop created by chaining and then working stitches into the same stitch.
- Treble crochet (tr): A taller crochet stitch that adds height and texture to the lace.
- Slip stitch (sl st): A stitch used to join pieces of lace or secure edges.

By mastering these techniques and combining them in various ways, you can create an endless array of intricate and beautiful lace patterns.

Crafting the Body and Sleeves of Your Irish Crochet Lace Beach Dress

The body and sleeves of your beach dress form the foundation of the garment. Follow the instructions in your chosen pattern to create the desired size and shape.

For the body, you will typically start by crocheting a rectangle that is the width of the dress from side to side and the length from the shoulders to the desired hemline. The sleeves can be crocheted separately and then attached to the body.

Adding Exquisite Details with Irish Crochet Lace Motifs

Once the body and sleeves are complete, it's time to embellish your beach dress with intricate Irish crochet lace motifs. These motifs can be crocheted separately and then sewn or crocheted onto the dress.

There is an abundance of Irish crochet lace motif patterns available, featuring everything from delicate flowers to intricate geometric designs. Choose motifs that complement the overall style of your dress and add a touch of personal flair.

Blocking Your Irish Crochet Lace Beach Dress

Blocking is an essential step in finishing your Irish crochet lace beach dress. This process involves gently stretching and shaping the lace to achieve the desired size and drape.

To block your dress, soak it in lukewarm water and then lay it flat on a blocking board or mat. Use blocking wires or pins to shape the lace and secure it in place. Allow the dress to dry completely before removing the wires or pins.

Styling Your Irish Crochet Lace Beach Dress

Your completed Irish crochet lace beach dress is a versatile garment that can be styled in various ways. Dress it up for a special occasion with heels and a statement necklace, or keep it casual with sandals and a floppy hat.


Accessorize with other handmade items, such as a crocheted headband or earrings, to create a cohesive and stylish look. The delicate beauty of Irish crochet lace allows it to complement a wide range of colors and fabrics, so feel free to experiment with different combinations.

Preserving the Timeless Beauty of Your Irish Crochet Lace Beach Dress


With proper care, your Irish crochet lace beach dress will last for many years to come. Here are some tips for preserving its beauty:

- Hand wash your dress in cold water with a mild detergent.
- Do not wring or twist the dress; instead, gently squeeze out excess water.
- Lay your dress flat to dry or hang it on a padded hanger.
- Store your dress in a cool, dry place away from direct sunlight.

Crafting an Irish crochet lace beach dress is an enriching and rewarding experience. By following the steps outlined in this guide, you can create a stunning and unique garment that embodies the timeless beauty and intricate artistry of this ancient craft form. Wear your Irish crochet lace beach dress with pride, knowing that you have created a masterpiece that will be cherished for generations to come.



This stunning Irish crochet lace beach dress showcases the exquisite beauty and intricate craftsmanship of this ancient art form.




Irish crochet lace pattern Beach dress (Modern Irish Crochet Lace Pattern) by Olga Starostina

★★★★ 4.4 out of 5
Language : English
File size : 299946 KB


Screen Reader: Supported Print length : 153 pages





The Routledge International Handbook on Fear of Crime

Fear of crime is a serious problem that can have a debilitating impact on individuals and communities. It can lead to anxiety, depression, and even physical illness. It can...



The Fast Track Inbound Marketing Roadmap: A Step-by-Step Guide to Success

Inbound marketing is a powerful way to attract, engage, and delight customers. But it can be tough to know where to start, especially if you're...