
Get Out of Scale Jail for Guitar: A Comprehensive Guide to Playing in Key

Are you tired of your guitar solos sounding like a cacophony of random notes? Do you want to learn how to play in key and create melodies that flow seamlessly? Then it's time to break out of scale jail!



Get Out of Scale-Jail for Guitar: Soloing Strategies to Free the Lead Guitarist by Fred Sokolow ★ ★ ★ ★ ★ 4.8 out of 5 Language : English

File size : 15071 KB Print length : 90 pages Screen Reader : Supported



In this comprehensive guide, we'll show you everything you need to know about playing in key, from understanding scales and chords to using them to create beautiful melodies.

What is a Scale?

A scale is a series of notes arranged in ascending or descending order. Scales are the building blocks of music, and they provide the foundation for chords, melodies, and solos.

There are many different scales, each with its own unique sound and flavor. Some of the most common scales include the major scale, the minor scale, the pentatonic scale, and the blues scale.

What is a Chord?

A chord is a combination of three or more notes played simultaneously. Chords provide the harmonic foundation for music, and they can be used to create a wide variety of sounds and moods.

There are many different types of chords, each with its own unique sound. Some of the most common chords include the major chord, the minor chord, the seventh chord, and the suspended chord.

How to Play in Key

Now that you understand what scales and chords are, it's time to learn how to use them to play in key. Playing in key means that the notes you play fit together harmonically and create a sense of unity.

The first step to playing in key is to choose a scale. The scale you choose will determine the notes that you can play and the chords that you can use.

Once you have chosen a scale, you need to learn the chords that are built on that scale. The chords that are built on a scale are called the scale's diatonic chords.


When you play in key, you will use the scale's diatonic chords to create your melodies and solos. By staying within the key, you will ensure that your notes fit together harmonically and create a sense of unity.

Getting Out of Scale Jail

If you find yourself stuck in scale jail, there are a few things you can do to break free.

- 1. Learn more scales. The more scales you know, the more options you will have when it comes to playing in key.
- 2. **Practice playing over different chords**. This will help you to develop your ear and to learn how to use scales to create melodies that fit within a key.
- 3. **Listen to music by your favorite guitarists**. Pay attention to the scales and chords they use, and try to emulate their playing style.

Playing in key is an essential skill for any guitarist. By understanding scales and chords and how to use them together, you can create beautiful melodies that flow seamlessly. So break out of scale jail today and start playing in key!



Get Out of Scale-Jail for Guitar: Soloing Strategies to Free the Lead Guitarist by Fred Sokolow


★ ★ ★ ★ ★ 4.8 out of 5
Language : English
File size : 15071 KB
Print length : 90 pages
Screen Reader : Supported





The Routledge International Handbook on Fear of Crime The Routledge International Handbook on Fear of Crime

Fear of crime is a serious problem that can have a debilitating impact on individuals and communities. It can lead to anxiety, depression, and even physical illness. It can...



The Fast Track Inbound Marketing Roadmap: A Step-by-Step Guide to Success

Inbound marketing is a powerful way to attract, engage, and delight customers. But it can be tough to know where to start, especially if you're...